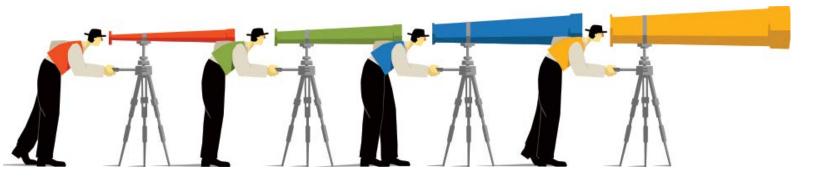


ENERGY

Existing Baseline Workshop

Discussion Slides

November 6, 2015



DISPUTES & INVESTIGATIONS · ECONOMICS · FINANCIAL ADVISORY · MANAGEMENT CONSULTING

©2015 Navigant Consulting, Inc.

Content of Report

This presentation was prepared by Navigant Consulting, Inc. exclusively for the benefit and use of the California Public Utilities Commission and/or its affiliates or subsidiaries. The work presented in this report represents our best efforts and judgments based on the information available at the time this report was prepared. Navigant Consulting, Inc. is not responsible for the reader's use of, or reliance upon, the report, nor any decisions based on the report.

NAVIGANT CONSULTING, INC. MAKES NO REPRESENTATIONS OR WARRANTIES, EXPRESSED OR IMPLIED.

Readers of the report are advised that they assume all liabilities incurred by them, or third parties, as a result of their reliance on the report, or the data, information, findings and opinions contained in the report.

November 6, 2015



ENERGY

Agenda

1 » Overview of Navigant Scope and Key Concepts

- 2 » Key Methodological Topic: Consumer Adoption
- 3 » Key Methodological Topic: Economics of Existing Baseline
- 4 » Data Collection
- 5 » Discussion and Questions for Stakeholders



Scope

» As part of its role in the EE potential and goals study, Navigant has been tasked with developing the framework, supporting data, and analysis that will identify the additional savings potential related to the to-code, operational efficiency and behavioral initiatives targeted in AB 802

» Navigant's work scope includes:

Task 1: Develop methodology and select measuresTask 2: Collect data and conduct literature reviewTask 3: Conduct existing conditions baseline scenario analysisTask 4: Update model to forecast incremental savings potential



- » Analysis continues to leverage the CPUC Potential and Goals PG Model
 - The PG model is primarily a "bottom up" measure-based analyses to inform planning
 - Although analysis framework is heavily measure focused, CPUC policy on eligible savings may follow a different framework
 - Aggregate analysis results are still valid for aggregate planning purposes
- » Our overarching direction:
 - Develop a methodology to forecast saving relative to existing baseline
 - Collect as much reliable **secondary data** as we can to inform the forecast
 - Recognize that there will be data gaps that require assumptions
 - Results from this analysis will be considered *preliminary estimates*

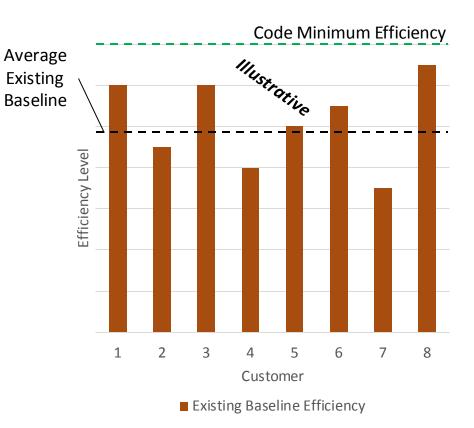


ENERGY

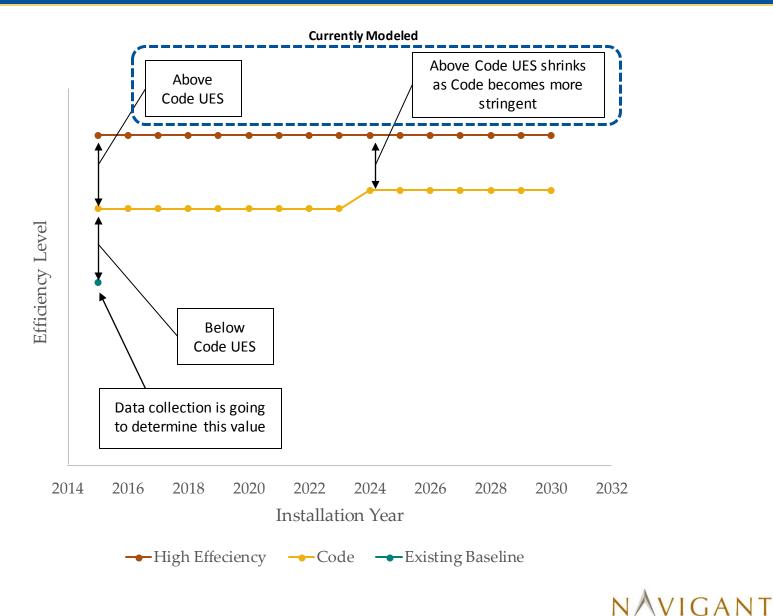
Term	Definition	Precedent
Code Baseline	Minimum level of efficiency required for new units that go into service	Set by the governing regulatory body or other industry standards
Existing Conditions Baseline	Level of efficiency of units going out of service (being replaced by new units)	Set by historical markets and is generally a mix of below and at code technologies. The overall market average existing conditions baseline may be below current code.



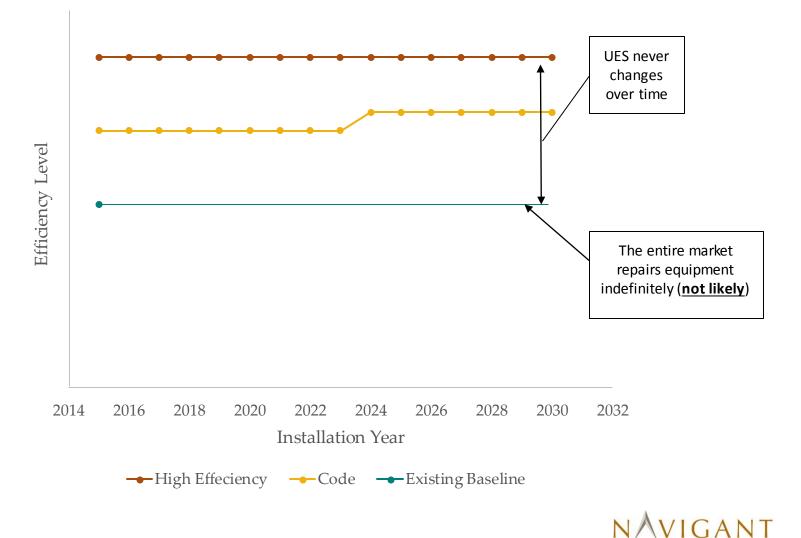
- » In the real world:
 - Each customer has a different existing condition of equipment
 - Each customer has different energy savings
- » For planning purposes:
 - Existing conditions baseline must be defined as an average for the market
 - Need a single energy savings value for each measure
- » Similar to a "deemed savings" approach for planning purposes

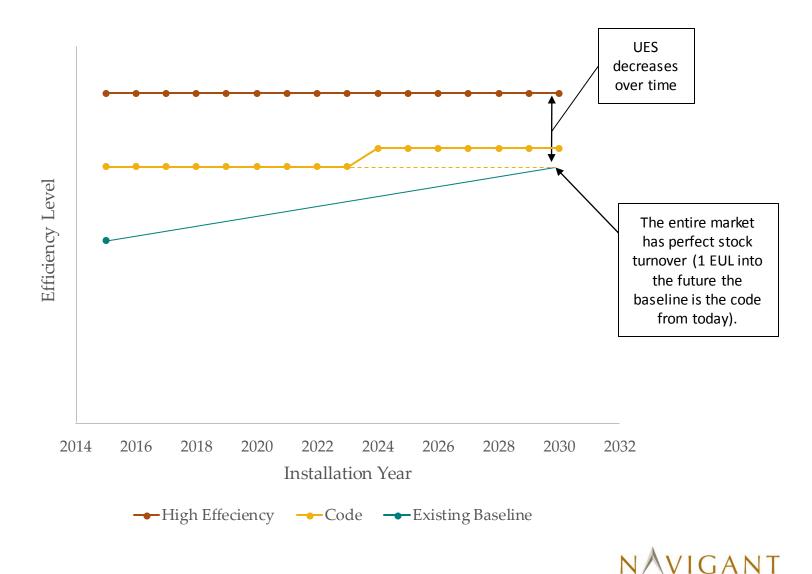


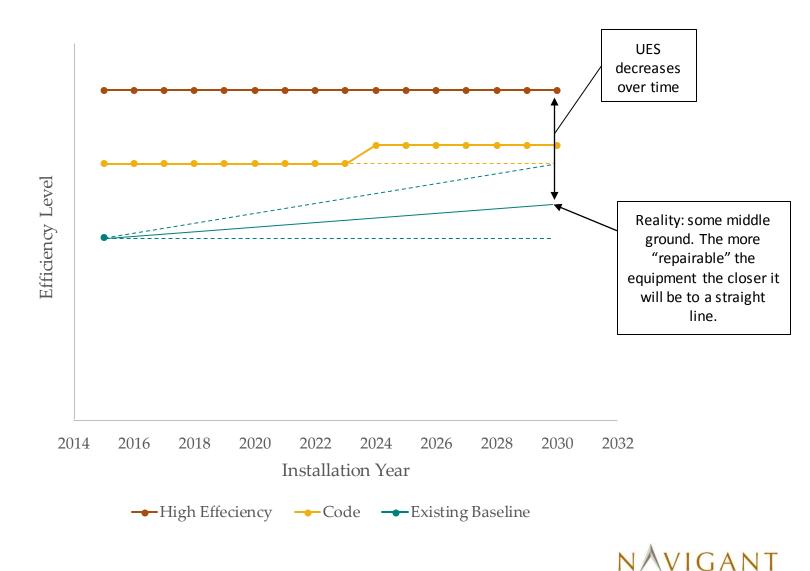




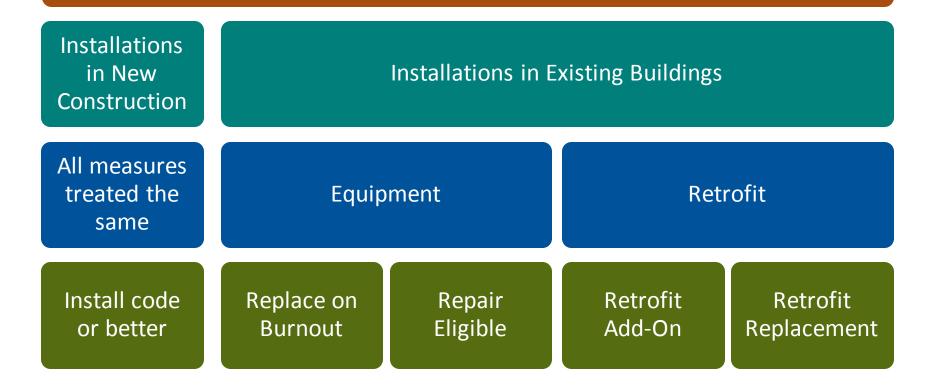
ENERGY







Universe of Measure Installation Types



Note: "Early Retirement" is not a type of measure but a type of program intervention.

NAVIGANT

Types of Measures – Installations in Existing Buildings

Measure Type	Description	Technology Example
Equipment - Replace on Burnout	New equipment needs to be installed to replace equipment that is no longer functional (not repairable).	Light bulbs
Equipment - Repair Eligible	Equipment reached the end of its EUL and fails <u>but is repairable</u> . <u>If</u> its repaired, life extends past the EUL	HVAC Equipment
Retrofit Add- on	New equipment being installed onto an existing system. The add-on is not required for the operation of the existing equipment	HVAC controls, window film
Retrofit Replacement	 New equipment is installed to replace previously existing equipment that either: a) has not failed b) is past the end of its EUL but is not compromising use of the building 	Insulation

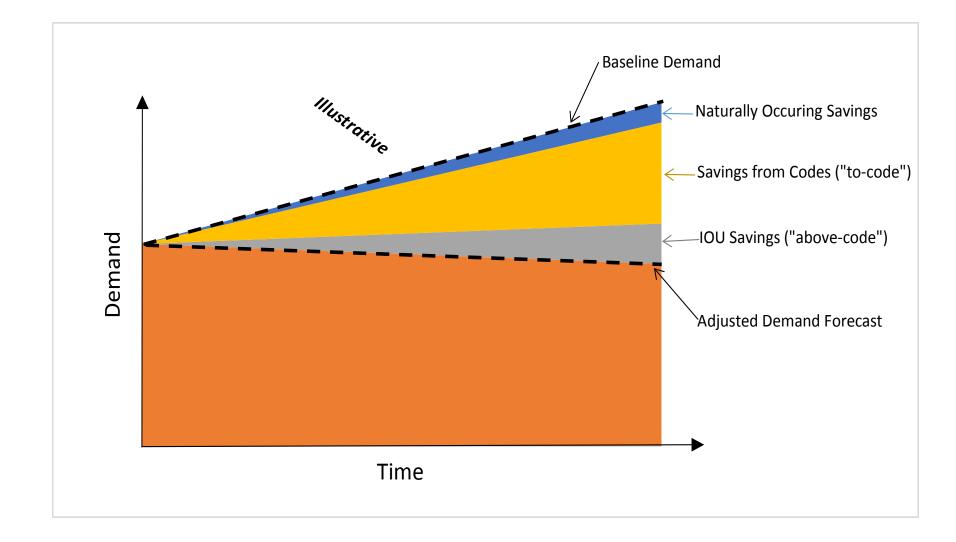


Why Measure Type Matters

- » Two different purposes of an energy efficiency forecast:
 - Inform CPUC policy and IOU goal setting process
 - Inform California Energy Commission Statewide Demand Forecast (informs energy procurement)
- » The full savings that IOUs can claim from programs may not necessarily be the savings that can be counted on in the CEC demand forecast. CEC already accounts for:
 - Savings from Codes and Standards
 - Naturally Occurring Energy Efficiency
- » The different measure types may be treated differently in terms of what savings counts towards the CEC demand forecast.

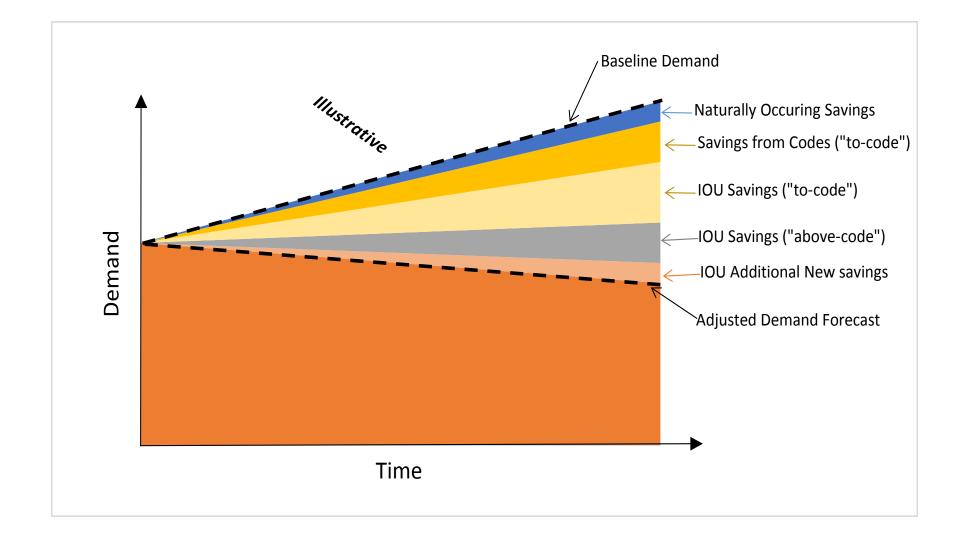


IOU Claimable Savings vs. Demand Forecast Savings



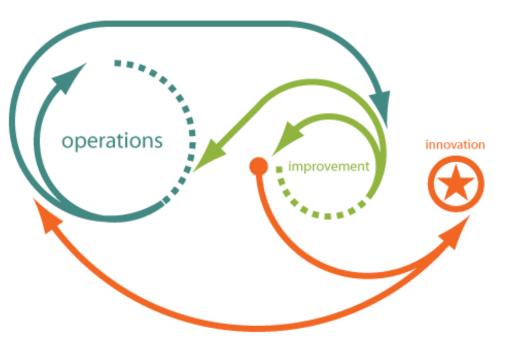


IOU Claimable Savings vs. Demand Forecast Savings





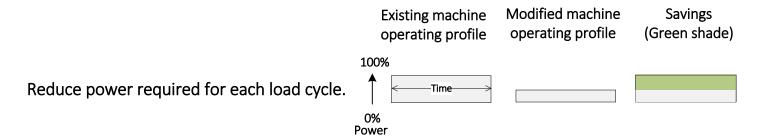
- » Operational efficiency (OE) is a system or building approach to energy savings, not necessarily at an individual measure level
- » OE represents efforts to increase the efficiency of how a building utilizes its existing equipment and systems
- » By providing opportunities to educate and inform energy managers about the energy usage in their facilities, operational changes lead to improvements and ultimate innovation
- » OE is becoming more important as it potentially represents a large portion of savings in C&I facilities



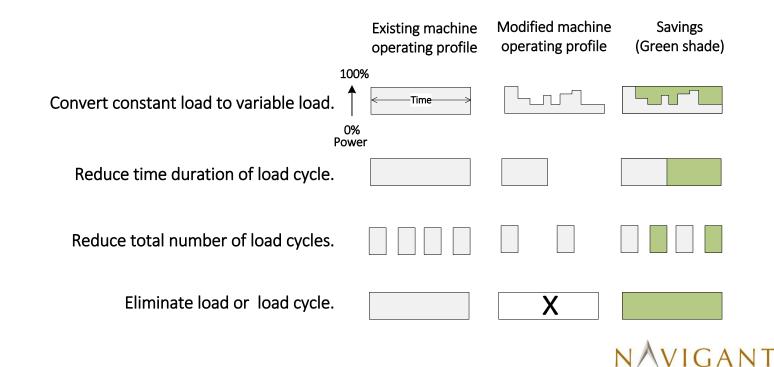


Defining OE - Comparing EE and OE Load Shape Impacts

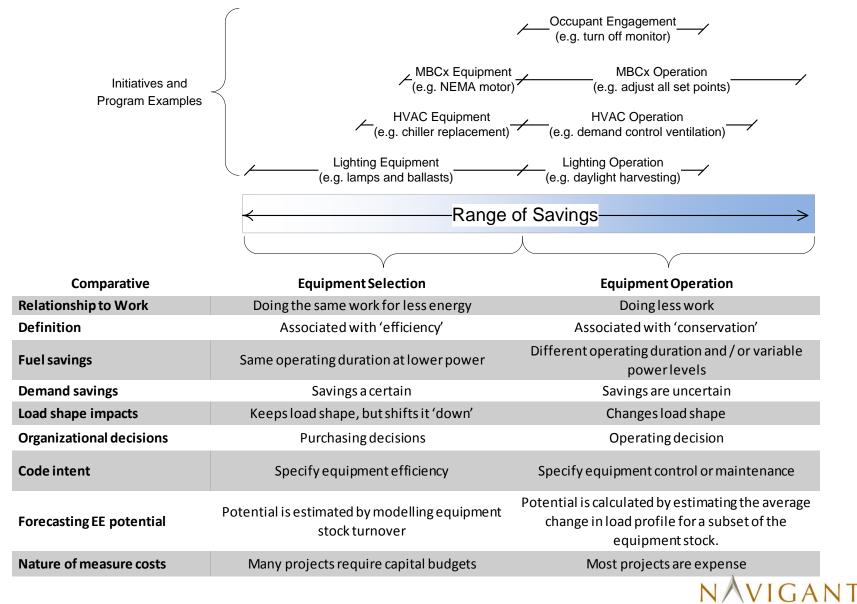
» Characteristics of load shape change from EE efforts

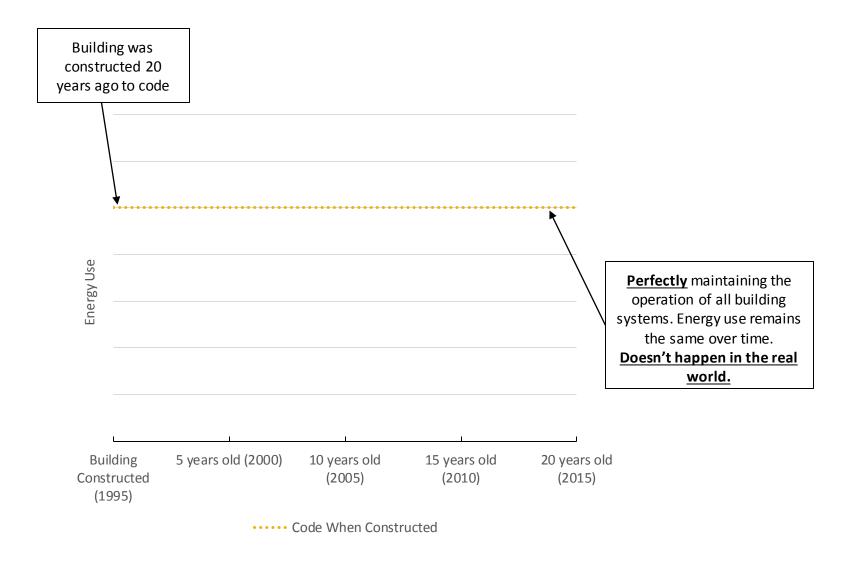


» Characteristics of load shape change from OE efforts

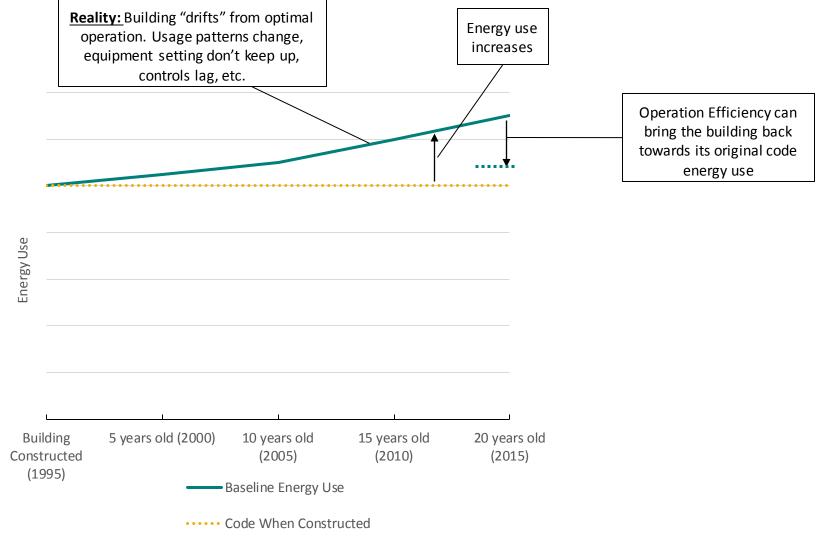


The OE Program Environment – A Continuum of Opportunities

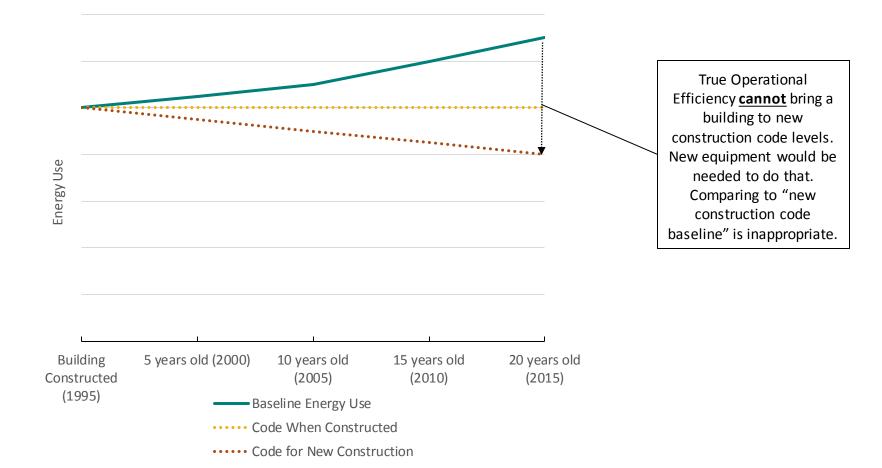




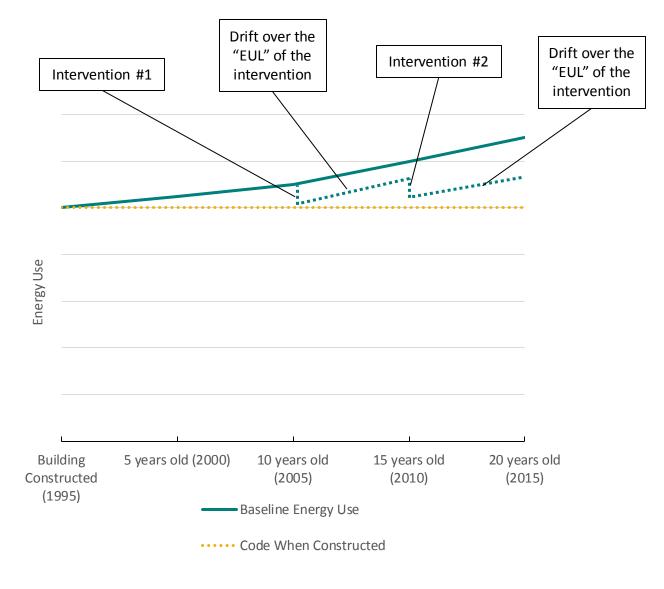














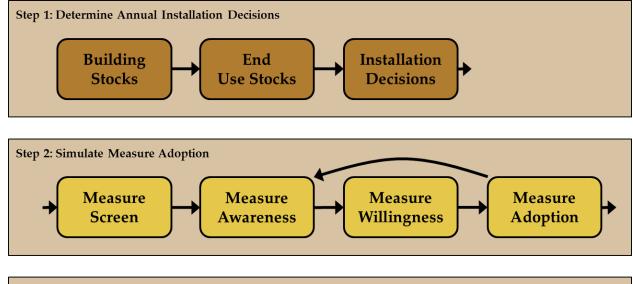
1 » Overview of Navigant Scope and Key Concepts

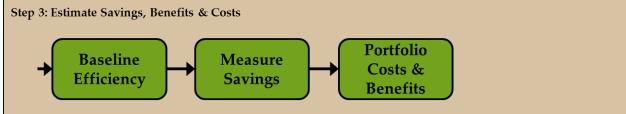
2 » Key Methodological Topic: Consumer Adoption

- 3 » Key Methodological Topic: Economics of Existing Baseline
- 4 » Data Collection
- 5 » Discussion and Questions for Stakeholders



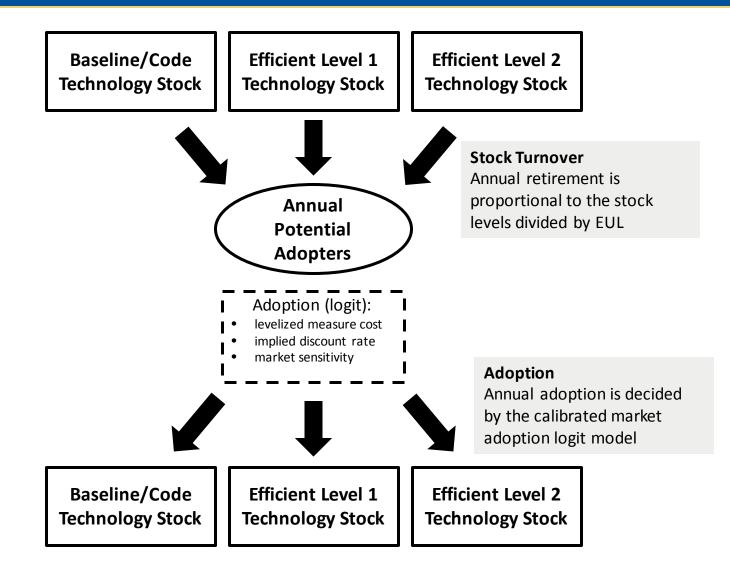
» Three-Step Approach to Calculating Market Potential



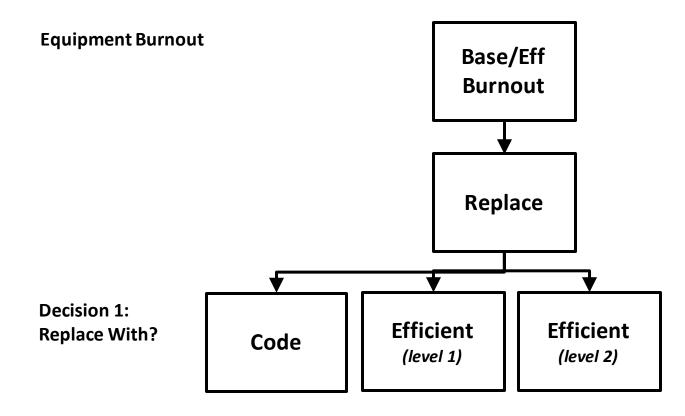




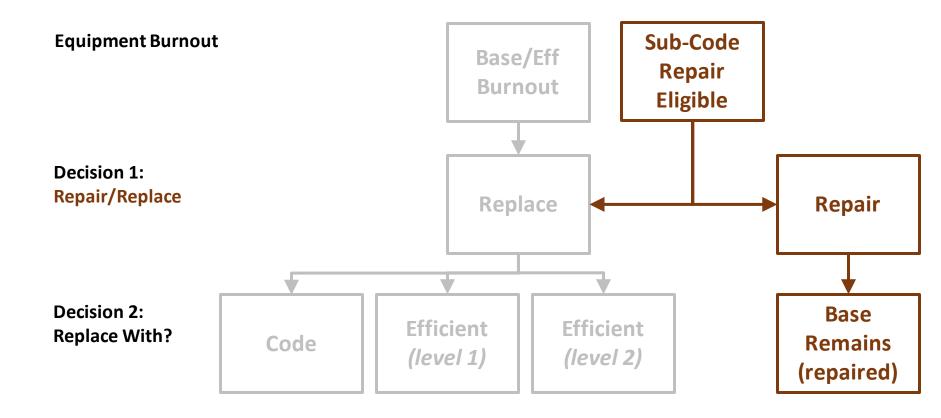
Current Adoption Logic





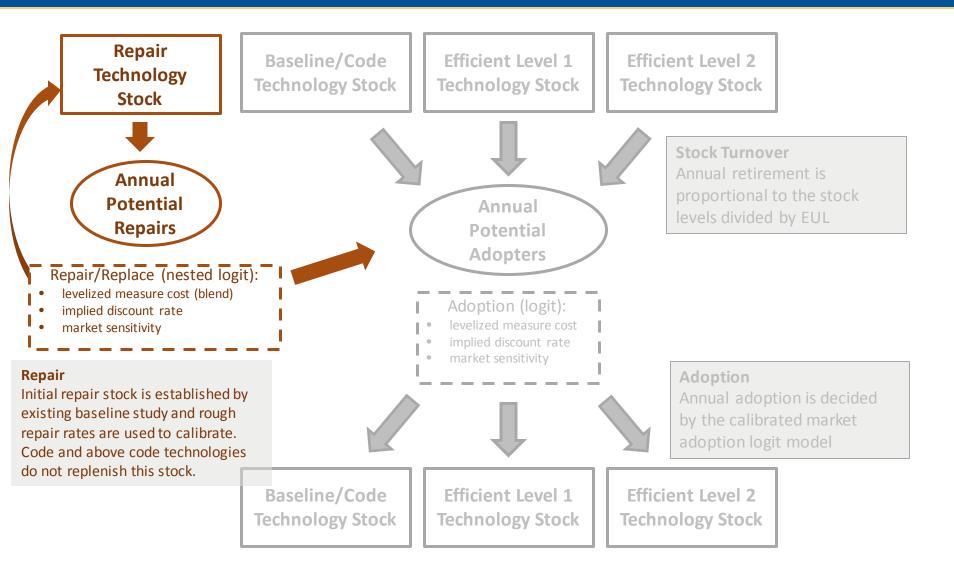






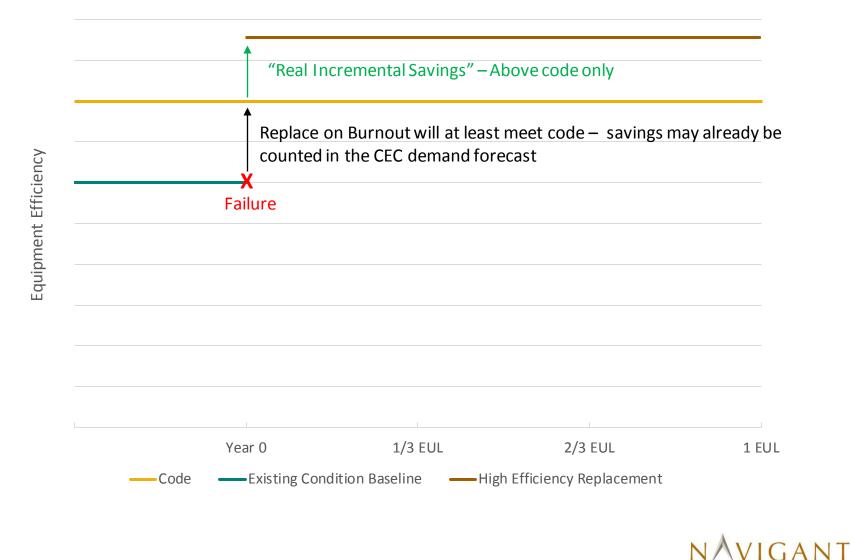


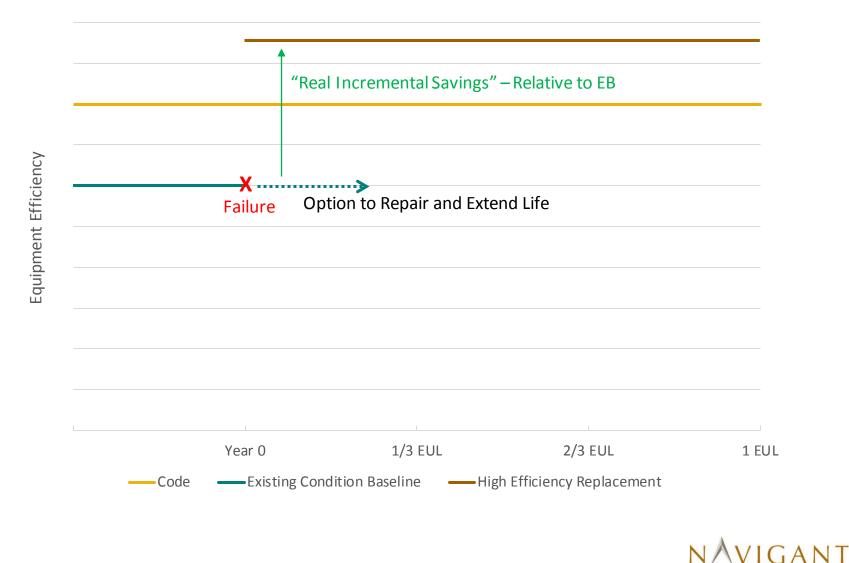
Modified Adoption Logic

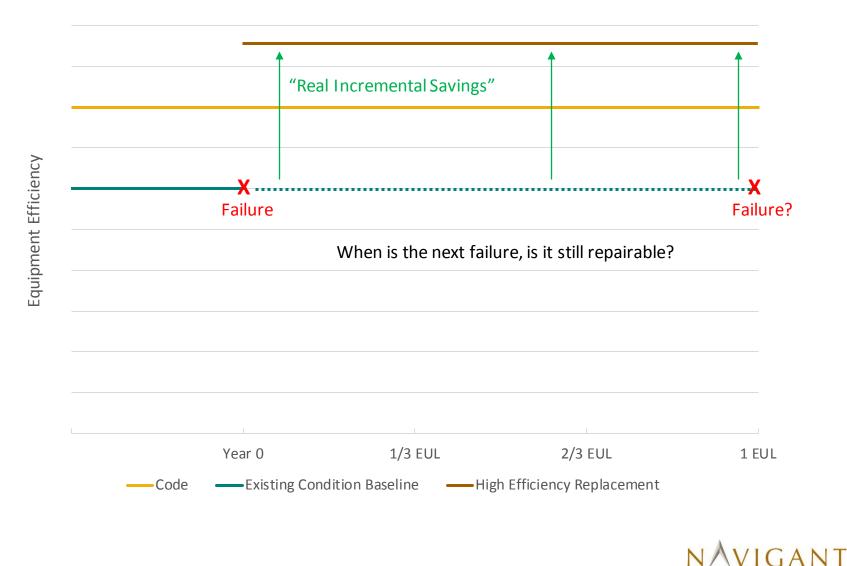




NAVIGANT



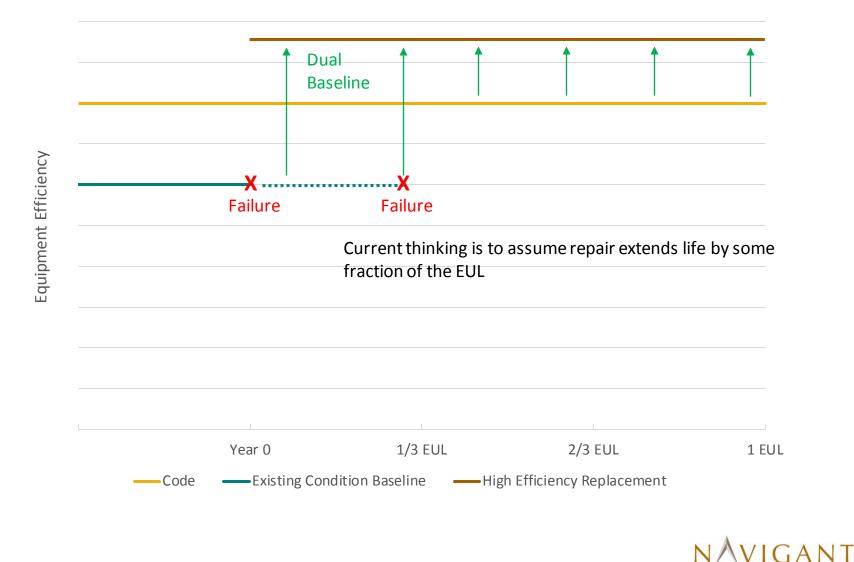




©2015 Navigant Consulting, Inc.

ENERGY

Replace on Burnout vs. Repair Eligible



- 1 » Overview of Navigant Scope and Key Concepts
- 2 » Key Methodological Topic: Consumer Adoption



- 4 » Data Collection
- 5 » Discussion and Questions for Stakeholders



Effects of Existing Baseline Policy on IOU Program Economics

Cost Effectiveness

- Cost effectiveness tests are well established and can account for existing baselines
- Added benefits (claiming below-code savings) means added costs (full equipment cost)
- This analysis is not meant to recommend changes in the Cost Effectiveness framework

Incentives

- Influence customers to adopt high efficiency technologies
- Key driver for forecasting adoption of energy efficiency
- Under the existing baseline framework, incentives may be available for projects and technologies that did not previously qualify for incentives
- Analysis will forecast the impact of existing baseline policy on IOU program budgets; thus, we need insight on how incentives will change under the new policy.



34

Economics – Cost Effectiveness Test Inputs

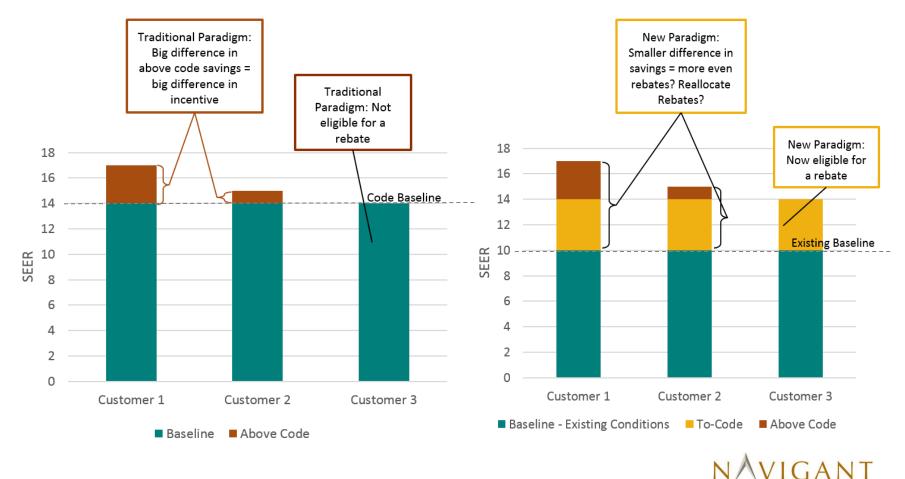
Measure Type	Benefits	Duration of Benefits	Measure Costs
Equipment – Replace on Burnout	Above code energy savings only	EUL of replacement	Code to Efficient incremental cost
Equipment – Repair Eligible	Savings relative to existing baseline for equipment RUL, and then above code energy savings (dual baseline)	EUL of efficient replacement	Full cost of efficient equipment minus repair cost (minus deferred replacement credit)
Retrofit Add-on	Savings relative to existing baseline	RUL of baseline	Full cost of efficient equipment
Retrofit	Savings relative to existing baseline	EUL of replacement	Full cost of efficient equipment



Economics - Rebates and Program Costs

- » The traditional model:
 - Rebates as a percent of incremental measure cost
 - Key driver in customer adoption model:

- » The new model:
 - Need some way to assign/give an incentive to below code savings



bigger incentives = more adoption

Strawman for Modified Incentives

Approach	Description	Advantages	Disadvantages
Percent of Incremental Cost	Incentives set as 50% of incremental measure cost	Consistent with current rebate paradigm and PG model framework	Ignores measure level differences in the cost to achieve one kWh of savings— does not prioritize measures along EE supply curve
\$/first-year kWh	Sets incentives at a \$/kWh savings value up to some cap related to the cost of equipment (e.g. 50% of the incremental measure cost)	More budget efficient than percent of incremental cost strategy	Portfolio emphasizes first-year energy savings, de- emphasizing measures with long lives
Levelized \$/kWh	Same approach as \$/first-year kWh, except savings are calculated as levelized across the life of the measure	Levelized \$/kWh results in greater net benefits than \$/first-year kWh, because it accounts for measure life	May lead to unbalanced portfolios which overemphasize certain measures



Agenda

- 1 » Overview of Navigant Scope and Key Concepts
- 2 » Key Methodological Topic: Consumer Adoption
- 3 » Key Methodological Topic: Economics of Existing Baseline

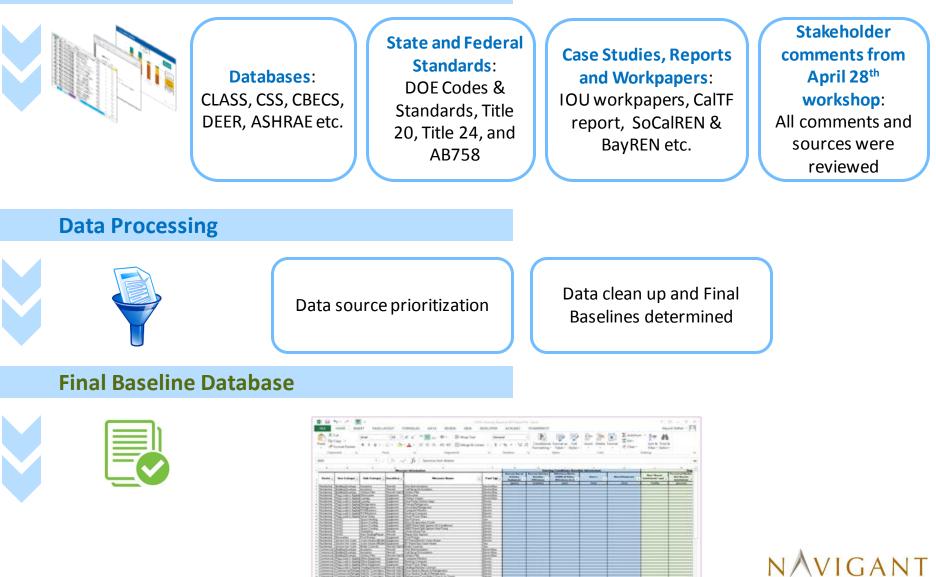
A » Data Collection

5 » Discussion and Questions for Stakeholders



Data Collection – Managing the Data

Market Study Literature Review



©2015 Navigant Consulting, Inc.

ENERGY

Navigant has established a priority of data for use in defining existing conditions baseline

Residential:

1. Market Study Databases: California Lighting and Appliance Saturation Survey (CLASS)

2. DEER

- 3. Title 20, Title 24 and Federal Codes and Standards
- 4. Workpapers and Case Studies

Commercial

1. Market Study Databases: California Saturation Survey (CSS) ASHRAE Owning and Operating Cost Database

2. DEER

- 3. Title 20, Title 24 and Federal Codes and Standards
- 4. Workpapers and Case Studies

* Data priority was determined based on type of data sources, how up-to-date the data source is, and quality of data.



Data Collection – Example

 Based on the Data Collection effort and the Source Prioritization established by Navigant, the team is in the process of determining the baseline for measures. Below are some examples of findings to date:

Measure Name	Code Efficiency	Existing Baseline Efficiency	Methodology
Residential Gas Furnace	80% AFUE	77.5% AFUE	Queried the CLASS database for equipment older than 10 years and determined the Existing Baseline.
Residential Split System AC	14 SEER	10 SEER	Queried the CLASS database for equipment older than 10 years and determined the Existing Baseline.
Commercial Gas Water Heater	0.57 EF	0.54 EF	Queried the ASHRAE Owning and Operating Cost Database and determined the average age of equipment currently in the market (which was used to determine the average Install Year). Historic appliance standards were used to determine the efficiency for Commercial Gas Water Heaters in the Install Year.



» Measures that are classified as Repair Eligible require additional data to be collected.

- » The team needs to make the following determinations
 - Which measures are repair eligible?
 - For those that are repair eligible, what fraction of the population tends to repair equipment upon failure?

- » Assumptions are needed for the following
 - The cost of repairing equipment
 - The added lifetime that repairing equipment provides



ENERGY

Measure Types - Residential

Measure Classification	End Use Category	End Use Sub-Category
Equipment – Replace on Burnout	Plug Loads & Appliances	Dishwasher Laundry Refrigeration PC/Monitors Smart Strips
	Indoor/Outdoor Lighting	Lamps
	Recreation	Pool Pumps
	Service Hot Water	Water Heaters/Boilers
Equipment – Repair Eligible	HVAC	Space Heating Space Cooling
	Building Envelope	Window Film
Retrofit Add-On	HVAC	Ventilation Controls HVAC Quality Maintenance
	Service Hot Water	Recirculation Pumps Boiler Controls
	Building Envelope	Insulation
	HVAC	Duct Sealing/Repair
Retrofit Replacement	Indoor/Outdoor Lighting	Fixtures/Ballast Controls
	Service Hot Water	Water Fixture Replacements



Measure Classification	End Use Category	End Use Sub-Category
	Plug Loads & Appliances	Office Equipment
	Food Service Equipment	Cooking Equipment
Equipment – Replace on Burnout	Indoor/Outdoor Lighting	Screw in Lamps
Equipment – Replace on Burnout	Recreation	Pool Pumps Pool Heaters Pool Covers
	Commercial Refrigeration	Casework, Compressors, Condensers, etc.
Equipment – Repair Eligible	HVAC	Space Heating Space Cooling Chillers
	Service Hot Water	Water Heating/Boilers



Measure Types - Commercial

Measure Classification	End Use Category	End Use Sub-Category
	Building Envelope	Window Film
	Plug Loads & Appliances	Vending Machine Controller Office Equipment
	Commercial Refrigeration	Add On Controllers, VSD's, Doors, ASH, etc.
	Process Heat/Refrigeration	Variable Frequency Drive
Retrofit Add-On	HVAC	Ventilation Controls Energy Management Systems
	Service	HVAC Quality Maintenance Retro-Commissioning
	Service Hot Water	Recirculation Pumps Boiler Controls
	Building Envelope	Insulation
	HVAC	Duct Sealing/Repair
Retrofit Replacement	Indoor/Outdoor Lighting	Fixtures/Ballast Controls Parking Garage Lighting
	Service Hot Water	Water Fixture Replacements Distribution (Insulation)



Agenda

- 1 » Overview of Navigant Scope and Key Concepts
- 2 » Key Methodological Topic: Consumer Adoption
- 3 » Key Methodological Topic: Economics of Existing Baseline
- 4 » Data Collection



5 » Discussion and Questions for Stakeholders



Questions

- » General Data Sources:
 - Are there data sources the Navigant team is not currently leveraging that can provide information on existing conditions baselines?
- » Measure Classifications:
 - Please review the Measure Classifications tables (slides 43-45) and provide detailed comments on whether the measure classifications are accurate or need revision. If they need revision, please provide an explanation, and/or point to data sources that would justify the re-classification.
 - Important note: Repair Eligible measures are those that can be repaired at the end of their useful life to further extend equipment life
- » For each measure classified as "Equipment Repair Eligible"
 - What fraction (percentage) of the population tends to repair equipment upon failure at the end of its useful life?
 - What is the average cost of repairing equipment to extend life vs. purchasing new code compliant equipment (i.e. repair costs X% of replacing)?
 - What is the added lifetime that repairing equipment provides relative to the baseline (i.e. repairing adds y% to the equipment lifetime)?



- » Can trade associations or equipment manufacturer associations provide data for annual new sales and estimates of secondary market sales for appliances and equipment sold in California?
 - Example:
 - X new residential refrigerators sold in California on an annual basis
 - Y used residential refrigerators sold on the secondary market in California on an annual basis



Questions

- » How will Program Administrator (PA) incentives and budgets change now that savings below code can be valued?
 - Will PAs increase/decrease/maintain current incentive levels for measures historically offered through rebate programs?
 - Will below code savings be valued the same as above code savings when offering rebates?
 - Do PAs foresee significant changes to total program budgets? If so, in what direction?
 - What rebate framework will be considered incent below code savings?
 - What limitations/caps do PAs expect to use when offering rebates under the existing baseline paradigm (i.e. no more than x% of equipment cost)?



Key C O N T A C T S



Greg Wikler, Director-in-Charge Director San Francisco, CA 415.399.2109 <u>Greg.wikler@navigant.com</u>

Amul Sathe, Project Manger Associate Director San Francisco, CA 415.399.2180 Amul.sathe@navigant.com

Surya Swamy, Lead Modeler Managing Consultant San Francisco, CA 415.356.7112 Surya.swamy@navigant.com

Aayush Daftari, Data Collection Lead Senior Consultant San Francisco, CA 415.399.2136 Aayush.daftari@navigant.com



©2015 Navigant Consulting, Inc. Confidential and proprietary. Do not distribute or copy.